ISSN impreso: 0258-5936 ISSN digital: 1819-4087

DOI: DOI: 10.13140/RG.2.1.2799.0640 http://dx.doi.org/10.13140/RG.2.1.2799.0640



Ministerio de Educación Superior. Cuba Instituto Nacional de Ciencias Agrícolas https://ediciones.inca.edu.cu

## INTERACTION OF THE BACTERIA Gluconacetobacter diazotrophicus AND ROOT VEGETABLES

Interacción de la bacteria

Gluconacetobacter diazotrophicus y hortalizas de raíz

### Yoania Ríos Rocafull<sup>1</sup><sup>∞</sup>, Bernardo Dibut Álvarez<sup>1</sup>, Marcia Rojas Badía<sup>2</sup>, Marisel Ortega García<sup>1</sup>, Noel Arozarena Daza<sup>1</sup> and Janet Rodríguez Sánchez<sup>1</sup>

ABSTRACT. Gluconacetobacter diazotrophicus is endophyte bacterium that have among its metabolic characteristics, direct and indirect mechanism for plant growth promotion. There are positive results by its application in graminious and tropical tubers. Nevertheless, in vegetable researches of this plant-microorganism interaction are few. The present work had the aim to evaluate the effect of the application over growth of carrot (Daucus carota L.) and beet (Beta vulgaris L.), of four G. diazotrophicus strains isolated of Cuban agriculture ecosystem. It was showed that microorganism habitat have not direct relation with vegetable species that could be beneficiated with the interaction, due to that the best result was obtained with the strain isolated of mango. This strain was selected as promissory as active principle of bioproduct with positive effect over both vegetables. Besides, this strain has more plant growth promoting effect than patron strain of the bacterium specie (PAL5), indicating the importance of indigenous microorganisms. Results suggest that G. diazotrophicus could be used in plan growth promotion of root vegetables like carrot and beet and it also shows the complexity of plant-microorganism interaction.

Key words: biofertilizer, growth, stimulation, nitrogen fixation, microrganism

### INTRODUCTION

*Gluconacetobacter diazotrophicus* is an endophyte microorganism that has been successfully applied to different crops such as sugarcane (*Saccharum* spp.) (1), sorghum (*Sorgum bicolor* L. moench.) (2), taro (*Xanthosoma* spp.), sweet **RESUMEN**. Gluconacetobacter diazotrophicus es una bacteria endófita que presenta dentro de sus características metabólicas, mecanismos directos e indirectos de estimulación del crecimiento vegetal. Se han obtenido resultados positivos por su aplicación, fundamentalmente, en gramíneas y viandas tropicales. Sin embargo, en hortalizas, las investigaciones de esta interacción plantamicroorganismo son escasas. El presente trabajo tuvo como objetivo evaluar el efecto de cuatro cepas de G. diazotrophicus aisladas de ecosistemas agrícolas cubanos, sobre el crecimiento de zanahoria (Daucus carota L.) y remolacha (Beta vulgaris L.). Se demostró que la procedencia del microorganismo no tiene una relación directa con la especie vegetal que puede beneficiar con su interacción, ya que los mejores resultados se obtuvieron con una cepa proveniente de los frutos del mango. Esta cepa se seleccionó como promisoria para constituir el principio activo de un producto con efecto positivo sobre ambas hortalizas. Además, presentó un efecto estimulador del crecimiento mayor que el patrón de la especie bacteriana (PAL5), lo que indica la importancia del empleo de microorganismos autóctonos. Los resultados sugieren que G. diazotrophicus puede ser utilizada en la estimulación del crecimiento de hortalizas de raíz como zanahoria y remolacha y evidencian cuan compleja es la interacción planta-microorganismo.

Palabras clave: biofertilizantes, crecimiento, estimulación, fijación de nitrógeno, microorganismo

potato (*Ipomoea batata* L.) and cassava (*Manihot esculenta* Crantz.) (3). The stimulation of growth indicators and the yield of the plant species led to the realization of other investigations, from which different formulations were obtained where the bacterium constitutes the active principle (4, 5).

The growth stimulating effect of *G. diazotrophicus* is associated with different characteristics of the microorganism, where its potential for biological fixation of nitrogen (1) and its ability to produce different phytohormones,

<sup>&</sup>lt;sup>1</sup> Instituto de Investigaciones Fundamentales en Agricultura Tropical "Alejandro de Humboldt", INIFAT. Cuba.

<sup>&</sup>lt;sup>2</sup> Universidad de La Habana. Cuba.

<sup>⊠</sup> dpagrobiotec@inifat.co.cu

mainly indole acetic acid (6), are highlighted. The solubilization of mineral nutrients such as phosphorus, zinc, iron and manganese could also contribute to the stimulation of plant growth by the bacterium (1), as well as its antagonistic effect, which has been demonstrated against different phytopathogenic organisms (7).

However, studies with *G. diazotrophicus* demonstrate that not all strains have the same characteristics under *in vitro* conditions (5). It also happens in its interaction with the plant, so the effect that is achieved with its application is also variable (2). Research on the microorganism associated with horticultural species is scarce. In order to select a promising strain of this bacterium species for the growth stimulation of root vegetables, this work was carried out, whose objective was to determine the application effect of four strains of the microorganism isolated from Cuban agroecosystems on growth of carrot and beet.

#### MATERIALS AND METHODS

Bacterial strains: four strains of *Gluconacetobacter diazotrophicus* isolated from Cuban agroecosystems, conserved in the INIFAT Beneficial Bacteria Collection; in addition, the pathogenic microorganism of this bacterial species, PAL5 (ATCC 49037), was included. The provenance culture of each of the strains used is shown in Table I.

#### Table I. Strains of Gluconacetobacter diazotrophicus used in the research

Code of microorganism	Crops of origin
INIFAT Gd-19	Guava (Psidium guajaba L.)
INIFAT Gd-26	Beet (Beta vulgaris L.)
INIFAT Gd-42	Mango (Manguifera indica L.)
INIFAT Gd-46	Yuca (Manihot esculenta Crantz.)
PAL 5	Sugar cane
	(Saccharum officinarum L.)

*Plant material*: beet seeds of Detroit Roja cultivar and carrot, New Kuroda cultivars, which had 90 and 100 % germination, respectively. This percentage was determined in Petri plates of 90 mm with filter paper, from the emergence of the radicle between 7 and 10 days, using three plates for each plant species and 25 seeds per plate.

Application of the strains of *G. diazotrophicus* on carrot and beet: the experiment was carried out in semicontrolled conditions, in pots of two kilograms capacity with Red Ferralitic Compacted Leachate, Glicine and Ferruginous Nodular soil (8). The soil characteristics are shown in Table II.

A cell suspension in sterile distilled water from each of the strains of *G. diazotrophicus* was inoculated by spraying the soil, at a rate of 10 mL per pot, after germination of the seeds, this being understood as the emergence of the plant above the surface of the soil. Evaluations: at 60 days for beet and 70 days for carrot were done, the following growth indicators were evaluated; Height of the plant (cm); Long (cm) and diameter (cm) of the root; Number of leaves, fresh weight of leaves (g) and fresh weight of roots (g).

The experiment was run in duplicate, with 30 plants per treatment (strain), including one variant without bacterial inoculation (control). A completely randomized design was used. Statistical processing of the data was performed using the STATGRAPHICS Plus version 5.0 (9) program, which verified the normality and homogeneity of variances according to the Kolmogorov-Smirnov, Cochran C, Hartley and Bartlett tests. When there were significant differences among treatments, the means were compared, according to the Duncan test at 5 % significance.

#### **RESULTS AND DISCUSSION**

The endophyte bacterium *Gluconacetobacter diazotrophicus* presents different stimulation mechanisms of plant growth, taking into account that it fixes nitrogen, solubilizes nutrients and has an antagonistic effect against phytopathogenic organisms (1). However, not all the strains described for this species have the same characteristics (5), nor do they produce the same effect when applied to crops (2).

In the case of the bacterium interaction with vegetables, the studies are scarce. For these reasons, and with the long-term objective of selecting promising biological materials for the stimulation of carrot and beet growth, this research was conducted where the effect of the application of four strains of the microorganism isolated from Cuban agroecosystems and the pattern of this bacterial species, on the growth of both vegetables.

#### Table II. Characteristic of the used soil during the study

pН	Organic matter (%)	Phosphorus assimilable (p.p.m)	Ca <sup>++</sup>	Mg <sup>++</sup> (c mol kg	Na+ soil-1)	<b>K</b> <sup>+</sup>
7,3	2,58	209	19,1	4,2	0,11	0,38

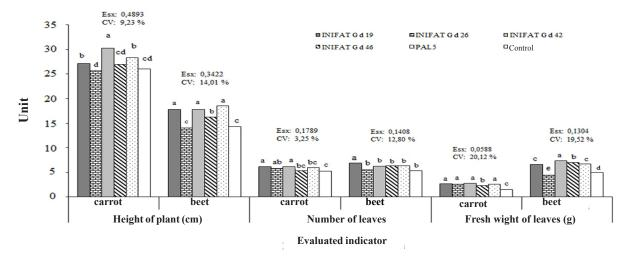
Figure 1 shows the results of indicator associated evaluation of the aerial part of the crops under study. Note that the response depends not only on the microorganism, but also on the species of the vegetable present in the interaction. Thus, the bacteria action on the plant height is superior for beet, where four of the five strains evaluated allow to reach values of this indicator higher than those obtained in the control treatment, lacking bacterial application. However, for the number of leaves and their fresh weight, the cultivation of the carrot stands out. The greatest effect of G. diazotrophicus was on fresh leaf weight, a marker stimulated by almost all the microorganisms under study.

The INIFAT Gd 19 strain, which increased the three indicators evaluated for both horticultural species and the INIFAT Gd 42 strain, was noted for its effect on the aerial part of the plant, which had a positive action on all the indicators, in the case of the carrot and on two of them for the beet. The microorganisms caused a greater response than the standard strain of the bacterial species (PAL 5), which shows that autochthonous strains can allow better results. This is an aspect commented by several authors, which include permanently, the experimental stage of work, the isolation of microorganisms and their selection in interaction with the crop to benefit (10).

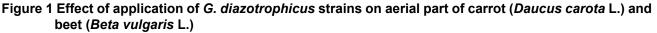
The advantages of using strains from plant species planted under Cuban conditions were even more evident in the case of indicators associated with the roots of both crops, according to the results shown in Figure 2. Most of the inoculated microorganisms stimulate the diameter of the beet root. However, the inhibition provoked in some of the indicators by the INIFAT Gd 19, INIFAT Gd 26 and PAL5 pathogens is highlighted. In the literature it is described that many bacteria show *in vitro* mechanisms to stimulate plant growth, although their application does not always produce the expected effect (10).

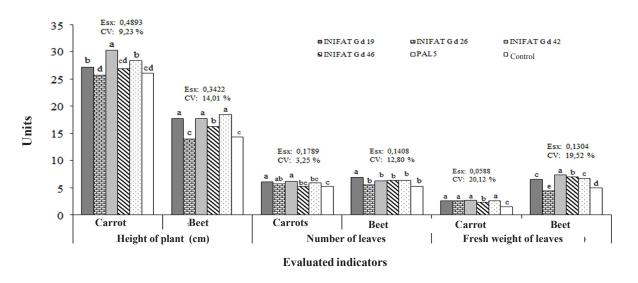
In stimulating growth by microorganisms different factors are involved. The increase in nutrient availability for the plant and the net hormonal balance produced by the interaction among phytohormones released by the microorganism and those present in the plant are some of the most relevant aspects (10). Among the phytohormones produced by growthpromoting bacteria, indole acetic acid (11) stands out, with differences among the more and less efficient strains in these and other characteristics (12, 13). This could explain the stimulation of the radical development of the INIFAT Gd 42 strain and the inhibition of the above mentioned indicators, since the bacterial species used in the study is known to release auxins such as indole acetic acid (6) and gibberellins (11).

The application of *G. diazotrophicus* strains produces differences in dry weight, leaf nitrogen content, sugar content and chlorophyll content in the case of sorghum (2), which would be interesting to determine for the vegetables under study, taking into account few studies with the bacterium in association with this type of crop and its influence on the degree of plant growth stimulation.



The results correspond to the average of 60 plants for each treatment. Different means differ significantly, according to Duncan's test at 5 % significance





The results correspond to the average of 60 plants for each treatment. Means with different letters differ statistically for a 5 % significance, according to the Duncan Multiple Rank test. N = 30

# Figure 2. Effect of the application of G. diazotrophicus strains on beet roots (Beta vulgaris L.) on the inoculation of different strains of G. diazotrophicus

During this research the INIFAT Gd 42 strain was highlighted, not only for its effect on the carrot and beet root, but also for the stimulation of indicators associated with the aerial part of the plants. This microorganism was isolated from mango fruits, so the result suggests that there is no direct relationship between the origin culture of the *G. diazotrophicus* strain and the plant species that can benefit from its application, an aspect previously shown for grasses and tropical vegetables (2, 3).

The result shows the complexity of the plantmicroorganism interaction, a process that depends not only on the characteristics of the bacteria, but also on the success of the colonization process (14), its ability to release exopolysaccharides (15) and forming biofilms (16), among other factors. The plant also intervenes, with strict regulation of the microorganism with which it interacts. From the research, the INIFAT Gd 42 strain was selected as promising for future studies, where its effect on both crops is evaluated in systems that allow the maximum development of its roots, consumption organ in this case, taking into account, in addition, the relevant results obtained for the rest of the evaluations carried out.

#### CONCLUSIONS

 The endophytic bacterium Gluconacetobacter diazotrophicus can establish a positive interaction with root vegetables such as carrots and beets, depending on their stimulatory growth effect on the applied strain and the plant species.  The INIFAT strain Gd 42, isolated from the fruits of the mango, is a promising microorganism to stimulate the growth of carrots and beets.

#### ACKNOWLEDGMENTS

To M.Cs. Mario Casas, of the National Sugarcane Research Institute (INICA), for providing the standard strain of *Gluconacetobacter diazotrophicus* 

#### **BIBLIOGRAPHY**

- Prabudoss, V. "A real multi beneficial endophytic diazotroph *Gluconacetobacter diazotrophicus* for sugarcane". *International Journal of Current Research*, vol. 8, no. 6, 2011, pp. 103-106, ISSN 0975-833X.
- Kumarasamy, V. y Santhaguru, K. "Growth performance of Sorghum bicolor (L.) Moench in response to inoculation with Gluconacetobacter diazotrophicus". Genetic and Plant Physiology, vol. 1, no. 3-4, 2011, pp. 130-138, ISSN 1314-6394, 1314-5770.
- Dibut, B.; Martínez, V. R.; Ortega, M.; Ríos, Y.; Planas, L.; Rodríguez, J. y Tejeda, G. "Situación actual y perspectiva de las relaciones endófitas planta-bacteria. Estudio de caso *Gluconacetobacter diazotrophicus*-cultivos de importancia económica". *Cultivos Tropicales*, vol. 30, no. 4, diciembre de 2009, pp. 16-23, ISSN 0258-5936.
- Nita, P.; Pallavi, G.; Shubhangi, S.; Hemlata, S.; Neha, P. y Balasaheb, K. "Liquid formulations of Acetobacter diazotrophicus L1 and Herbaspirillum seropedicae J24 and their field trials on wheat". International Journal of Environmental Sciences, vol. 3, no. 3, 2012, pp. 1116-1129, ISSN 0976–4402.

- Badawi, M. H.; El-Henawy, H. M. y Abd-Algaffar, N. Y. "Biomanagement of *Fusarium solani* and *Rhizoctonia solani* causing root and damping-off diseases in common bean (*Phaseolus vulgaris* L.) via innovative rhizobacterial formulations". *Journal of Applied Sciences Research*, vol. 9, no. 1, 2013, pp. 321-329, ISSN 1819–544X.
- Patil, N. B.; Gajbhiye, M.; Ahiwale, S. S.; Gunjal, A. B. y Kapadnis, B. P. "Optimization of Indole 3acetic acid (IAA) production by *Acetobacter diazotrophicus* L1 isolated from Sugarcane". *International Journal of Environmental Sciences*, vol. 2, no. 1, 2011, pp. 295–302, ISSN 0976–4402.
- Logeshwarn, P.; Thangaraju, M. y Rajasundari, K. "Antagonistic potential of *Gluconacetobacter diazotrophicus* against *Fusarium oxysporum* in sweet potato (*Ipomea batatus*)". Archives of *Phytopathology and Plant Protection*, vol. 44, no. 3, 1 de febrero de 2011, pp. 216-223, ISSN 0323-5408, DOI 10.1080/03235400902952707.
- Dibut, B.; Martínez, R.; Ríos, Y.; Plana, L.; Rodríguez, J.; Ortega, M. y Tejada, G. "Estudio de la asociación *Gluconacetobacter diazotrophicus*-viandas tropicales establecidas sobre suelo Ferralítico Rojo. II. Determinación del método de inoculación más eficiente para la incorporación de *G. diazotrophicus* en los cultivos de boniato, yuca y malanga". *Cultivos Tropicales*, vol. 31, no. 3, septiembre de 2010, pp. 20-26, ISSN 0258-5936.
- Statistical Graphics Crop. STATGRAPHICS<sup>®</sup> Plus [en línea]. (ser. Profesional), versión 5.1, [Windows], 2000, Disponible en: <a href="http://www.statgraphics.com/statgraphics.statgraphics.nsf/pd/pdpricings">http://www.statgraphics.com/statgraphics.stat
- Martínez, R. y Dibut, B. *Biofertilizantes Bacterianos*. 1.<sup>a</sup> ed., edit. Científico-Técnica, La Habana, Cuba, 2012, 279 p., ISBN 978-959-05-0659-8.

- Camelo, M.; Vera, S. P. y Bonilla, R. "Mecanismos de acción de las rizobacterias promotoras del crecimiento vegetal". *Revista CORPOICA Ciencia y Tecnología Agropecuaria*, vol. 12, no. 2, 2011, pp. 159-166, ISSN 0122-8706.
- Ribeiro, C. M. y Cardoso, E. J. B. N. "Isolation, selection and characterization of root-associated growth promoting bacteria in Brazil Pine (*Araucaria angustifolia*)". *Microbiological Research*, vol. 167, no. 2, 20 de enero de 2012, pp. 69-78, ISSN 0944-5013, DOI 10.1016/j.micres.2011.03.003.
- Pérez, C. A. F.; Tuberquia, S. A. y Amell, J. D. "Actividad *in vitro* de bacterias endófitas fijadoras de nitrógeno y solubilizadoras de fosfatos". *Agronomía Mesoamericana*, vol. 25, no. 2, 2014, pp. 213-223, ISSN 1021-7444, 2215-3608.
- Jha, P. N.; Gupta, G.; Jha, P. y Mehrotra, R. "Association of rhizospheric/endophytic bacteria with plants: a potential gateway to sustainable agriculture". *Greener Journal of Agricultural Sciences*, vol. 3, no. 2, 2013, pp. 73–84, ISSN 2276-7770.
- Meneses, C. H. S. G.; Rouws, L. F. M.; Simões-Araújo, J. L.; Vidal, M. S. y Baldani, J. I. "Exopolysaccharide Production Is Required for Biofilm Formation and Plant Colonization by the Nitrogen-Fixing Endophyte *Gluconacetobacter diazotrophicus*". *Molecular Plant-Microbe Interactions*, vol. 24, no. 12, 2 de agosto de 2011, pp. 1448-1458, ISSN 0894-0282, DOI 10.1094/MPMI-05-11-0127.
- Ramírez, M. A.; Fernández, D. I. J.; Nuñez, R. K. J.; Xiqui, V. M. L. y Baca, B. E. "Redes de señalización en la producción de biopelículas en bacterias: *quorum sensing*, di-GMPc y óxido nítrico". *Revista Argentina de Microbiología*, vol. 46, no. 3, julio de 2014, pp. 242-255, ISSN 0325-7541, DOI 10.1016/ S0325-7541(14)70079-3.

Received: May 15<sup>th</sup>, 2015 Accepted: January 18<sup>th</sup>, 2016

## **SPECIAL NUMBER**

This issue of the magazine is dedicated to the X International Congress of Plant Biotechnology (BioVeg2015)

Note:

The editorial



During the editing process it was not possible to access the work of retouching and improvement of images, so they have been inserted with the same quality as the ones sent by their authors.